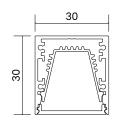




# Linear 30



# PROFILE SIZE:








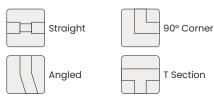
### PHYSICAL CHARACTERISTICS:

#### LENGTH



For custom lengths, LED Flex Module - 100mm increments. Continuous lengths up to 3000mm then a junction is required.

#### JUNCTIONS



ELECTRICAL CONFIGURATION:

Custom output required

Direct light only. 100° Diffused.

DISTRIBUTION

TRIDONIC FLEX LIGHT ENGINE (Constant Voltage)

7 Watts / meter = 1200 lumens / meter

] 16 Watts / meter = 2500 lumens / meter

] 11 Watts / meter = 1800 lumens / meter

# сст

FINISH

Texture Black

Texture White

Brushed Brass

Gold Pearl

Dark Bronze

Texture Silver

Custom Finish Please specify,

Custom finishes you can specify are powder coats, timber finishes and anodising. Contact us for more information.

- 3000K Warm White
  - 4000K Cool White
  - 6500K Day Light
  - Tunable White
  - RGB (Different wattage applies)
  - **RGBW** (Different wattage applies)

### CRI


- CRI >80 (standard)
- CRI 90 (optional fees apply)

#### IP RATING

IP20 (For indoor use only. Should not be used in wet areas)

# CUSTOM SHAPE

Any shape can be produced using the junctions including prisms and pyramids. Draw a sketch below with dimensions required and send it to us for quoting.



#### DIMMING

Non Dim - On/Off
Phase Cut
SwitchDIM
DALI

#### CONTROL GEAR

Contessa constant voltage P/C dimmable driver Tridonic constant voltage Non Dim driver Tridonic One4All DALI constant voltage driver

#### WARRANTY

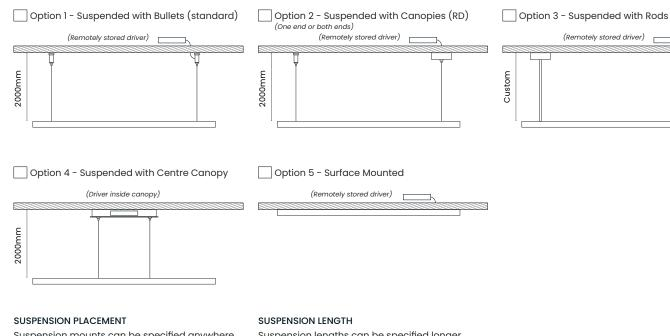
3 Years (standard)
5 Years (optional - fees apply)



# Linear 30

(Remotely stored driver)

### MOUNTING OPTIONS:



Suspension mounts can be specified anywhere along the length of the linear however the standard is;

1000 - 2000mm long = 200mm in from each end 2100 - 3000mm long = 300mm in from each end

Custom placement Please specify,

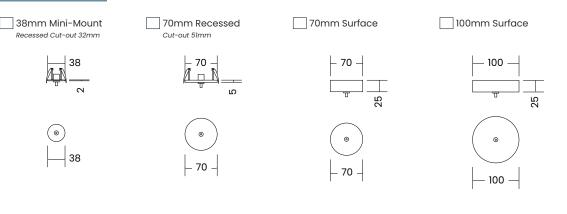
Suspension lengths can be specified longer however the standard is;

Wires = 2000mm long (adjustable)

Rod = 1500mm continuous before join

Custom length Please specify,

# CANOPY OPTIONS: (For option 2 & 3 above)

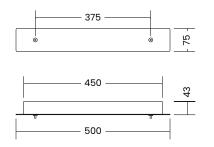


#### CANOPY FINISHES

Recessed Mini-Mount 38mm, 70mm and 70mm surface canopies are available in all finishes.

100mm Round and 500mm rectangular centre mount canopies are available in Texture Black, Texture White and Gold Pearl or custom powder coat colours.

Centre Mount Canopy (For option 4 above) Available in Black, White & Gold Pearl





# Linear 30

## Code Generator:

Product	Length	Finish	Output	ССТ	Mounting	Driver
LINEAR 30	1200мм - 12	Texture Black - BL	1200 Im/m - 7W	3000к - 3к	Option 1 - M1	On/Off - STA
	1500MM - 15	Texture White - WH	1800 - 11W Im/m - 11W	4000к - 4к	Option 2 - M2	Phase Cut- PC
	1800MM - 18	Gold Pearl - GP	2500 Im/m <sup>-</sup> 15W	6500к - 5к	Option 3 - M3	DALI - DA
	2000мм - 20	Brushed BB	CUSTOM - C/O	Tunable White - TW	Option 4 - M4	SwitchDIM- SwD
	2400MM - 24	Dark Bronze - DB		RGB - RGB	Option 5 - M5	
	2700мм - 27	Silver - SIL		RGBW -RGBW	CUSTOM - C/M	
	3000мм - 30	CUSTOM - C/F				
	CUSTOM - C/L					
LP-3030		-				-

When specifying custom details e.g. shape, length & finish, please include the details in the comments section of the online project quote request function on our website or include in the lighting schedule.