

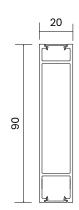


Linear 90



PROFILE SIZE:

FINISH



TRIDONIC LIGHT ENGINE



CUSTOM SHAPE





PHYSICAL CHARACTERISTICS:

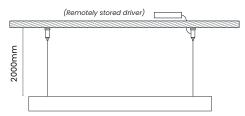
LENGTH

1200mm 1500mm	Texture Black	Any shape can be produced using the junctions including prisms and pyramids. Draw a sketch below with dimensions required and send it to us for quoting.
1800mm 2000mm	Texture White	
2400mm 2700mm 3000mm	Brushed Brass	
Custom length For custom lengths, LED Flex Module - 100mm increments.	Gold Pearl	
Continuous lengths up to 3000mm then a junction is required.	Dark Bronze	
JUNCTIONS	Texture Silver	
Straight 90° Corner	Custom Finish Please specify,	
Angled T Section	Custom finishes you can specify are powder coats, timber finishes and anodising. Contact us for more information.	
ELECTRICAL CONFIGURATION:		
TRIDONIC FLEX LIGHT ENGINE (Constant Voltage)	ССТ	DIMMING
7 Watts / meter = 1200 lumens / meter	3000K Warm White	Non Dim - On/Off
11 Watts / meter = 1800 lumens / meter	4000K Cool White	Phase Cut
16 Watts / meter = 2500 lumens / meter	6500K Day Light	SwitchDIM
Custom output required	Tunable White	DALI
DISTRIBUTION	RGB (Different wattage applies)	CONTROL OF AR
DISTRIBUTION	RGBW (Different wattage applies)	CONTROL GEAR Contessa constant voltage P/C dimmable driver
Direct & Indirect light. 100° Diffused.	CRI	Tridonic constant voltage Non Dim driver
	CRI >80 (standard)	Tridonic One4All DALI constant voltage driver
	CRI 90 (optional - fees apply)	WARRANTY
	IP RATING	3 Years (standard)
	IP20 (For indoor use only. Should not be used in wet areas)	5 Years (optional - fees apply)

Linear 90

MOUNTING OPTIONS:

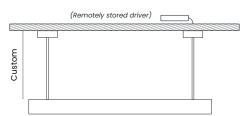
Option 1 - Suspended with Bullets (standard)



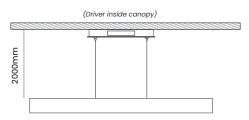
Option 2 - Suspended with Canopies (RD) (One end or both ends)



Option 3 - Suspended with Rods



Option 4 - Suspended with Centre Canopy



SUSPENSION PLACEMENT

Suspension mounts can be specified anywhere along the length of the linear however the standard is;

1000 - 2000mm long = 200mm in from each end 2100 - 3000mm long = 300mm in from each end

Custom placement	Please specify,

SUSPENSION LENGTH

Suspension lengths can be specified longer however the standard is;

Wires = 2000mm long (adjustable) Rod =1500mm continuous before join

Custom length	Please specify,

CANOPY OPTIONS: (For option 2 & 3 above)

38mm Mini-Mount



70

70mm Recessed

Cut-out 51mm



70mm Surface



100

100mm Surface







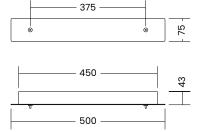
available in all finishes. 100mm Round and 500mm rectangular centre mount canopies are available in Texture Black, Texture White

and Gold Pearl or custom powder coat colours.

CANOPY FINISHES

Recessed Mini-Mount 38mm, 70mm and 70mm surface canopies are

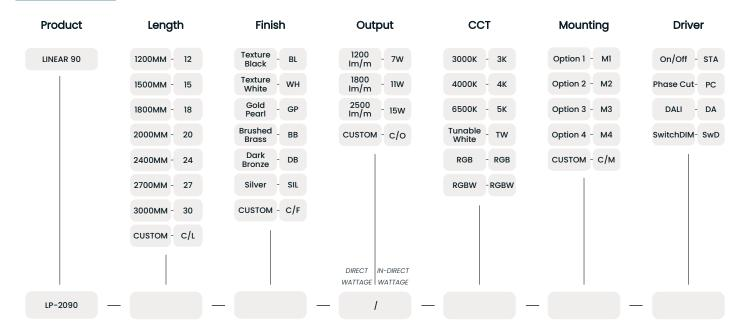
Centre Mount Canopy (For option 4 above) Available in Black, White & Gold Pearl





Linear 90

Code Generator:



Note the Linear 90 can be manufactured with direct light only or with direct & in-direct light. If only direct light is required, specify the direct wattage only. The standard in-direct wattage is 7W.

When specifying custom details e.g. shape, length & finish, please include the details in the comments section of the online project quote request function on our website or include in the lighting schedule.