

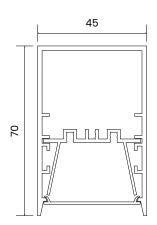
contessalighting.com.au

Linear 70



PROFILE SIZE:

FINISH



TRIDONIC LIGHT ENGINE



CUSTOM SHAPE





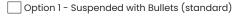
PHYSICAL CHARACTERISTICS:

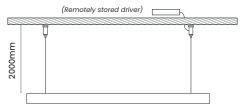
LENGTH

1200mm 1500mm	Texture Black	Any shape can be produced using the junctions including prisms and pyramids. Draw a sketch below with dimensions required and send it to us for quoting.	
1800mm 2000mm	Texture White		
2400mm 2700mm	Brushed Brass		
3000mm Custom length	Gold Pearl		
For custom lengths, LED Flex - 100mm increments. LED boards 140mm increments. Continuous lengths up to 3000mm then a junction is required.	Dark Bronze		
JUNCTIONS	Texture Silver		
Straight 90° Corner	Custom Finish Please specify,		
Angled T Section	Custom finishes you can specify are powder coats, timber finishes and anodising. Contact us for more information.		
ELECTRICAL CONFIGURATION:			
TRIDONIC FLEX LIGHT ENGINE (Constant Voltage)	сст	DIMMING	
11 Watts / meter = 1800 lumens / meter	3000K Warm White	Non Dim - On/Off	
TRIDONIC BOARD LIGHT ENGINE (Constant Current)	4000K Cool White 5000K Day Light (Tridonic boards only) 6500K Day Light (Tridonic flex only)	Phase Cut (with Tridonic flex light engine only) SwitchDIM DALI	
12 Watts / meter = 2000 lumens / meter	Tunable White	1-10 Volt	
16 Watts / meter = 2500 lumens / meter 20 Watts / meter = 3100 lumens / meter	RGB (Different wattage applies) RGBW (Different wattage applies)	CONTROL GEAR	
26 Watts / meter = 4000 lumens / meter	CRI	Contessa constant voltage P/C dimmable driver Tridonic constant voltage Non Dim driver	
Custom output required	CRI >80 (standard)	Tridonic One4All DALI constant current driver	
DISTRIBUTION	CRI 90 (optional - fees apply)	WARRANTY	
Direct light only. 105° Diffused with baffle	IP RATING	3 Years (standard) 5 Years (optional - fees apply)	
	IP20 (For indoor use only. Should not be used in wet areas)		

Linear 70

MOUNTING OPTIONS:

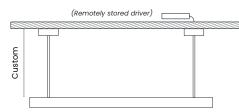




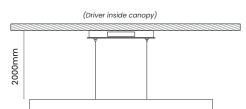
Option 2 - Suspended with Canopies (RD) (One end or both ends)



Option 3 - Suspended with Rods



Option 4 - Suspended with Centre Canopy



Option 5 - Suspended with Canopies



Option 6 - Surface Mounted



SUSPENSION PLACEMENT

Suspension mounts can be specified anywhere along the length of the linear however the standard is;

1000 - 2000mm long = 200mm in from each end 2100 - 3000mm long = 300mm in from each end



SUSPENSION LENGTH

Suspension lengths can be specified longer however the standard is;

Wires = 2000mm long (adjustable) Rod = 1500mm continuous before join




CANOPY OPTIONS: (For option 2 & 5 above)





















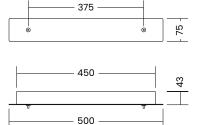


CANOPY FINISHES

Recessed Mini-Mount 38mm, 70mm and 70mm surface canopies are available in all finishes.

100mm Round and 500mm rectangular centre mount canopies are available in Texture Black, Texture White and Gold Pearl or custom powder coat colours.

Centre Mount Canopy (For option 4 above) Available in Black, White & Gold Pearl





Linear 70

Code Generator:

Product	Length	Finish	Output	ССТ	Mounting	Driver
LINEAR 70	1200MM - 12	Texture Black - BL	1800 Im/m - 11WF FLEX	3000к - 3к	Option 1 - M1	On/Off - STA
	1500MM - 15	Texture White - WH	2500 lm/m - 18WF FLEX	4000K - 4K	Option 2 - M2	Phase Cut- PC ONLY WITH CV FLEX
	1800MM - 18	Gold Pearl - GP	2000 lm/m - 12W	5000K - 5K	Option 3 - M3	DALI - DA
	2000MM - 20	Brushed - BB	2500 lm/m - 16W	Tunable White TW	Option 4 - M4	SwitchDIM- SwD
	2400MM - 24	Dark Bronze - DB	3100 lm/m - 20W	RGB - RGB	Option 5 - M5	1-10 Volt - 1.10V
	2700ММ - 27	Silver - SIL	4000 lm/m = 26W	RGBW - RGBW	Option 6 - M6	
	3000MM - 30	CUSTOM - C/F	CUSTOM - C/O		сизтом - с/м	
	CUSTOM - C/L					
LP-4570	-		- () -	-	- () -	-

When specifying custom details e.g. shape, length & finish, please include the details in the comments section of the online project quote request function on our website or include in the lighting schedule.