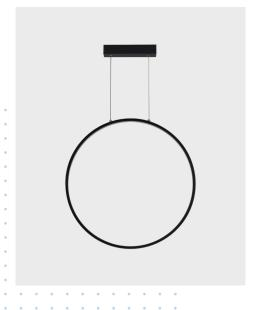
Vertii



contessalighting.com.au COPYRIGHT © 2024

Vertii







PHYSICAL CHARACTERISTICS:

DIAMETERS

- 600mm
- 900mm
-] 1200mm

FRAME FINISHES: (Powder coated - all diameters)

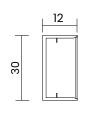
- Texture Black

- Texture Silver

- Texture White
- Gold Pearl
- Copper Bronze
- Dark Bronze
- Custom Powder Coast Finish: Please specify,

PROFILE SIZE

12mm W x 30mm H - Aluminium



ELECTRICAL CONFIGURATION:

TRIDONIC LIGHT ENGINE (Constant Voltage)

600mm = 20 Watts | 2500 Lumens 900mm = 31 Watts | 3900 Lumens

1200mm = 41 Watts | 5200 Lumens

DISTRIBUTION

In-Direct light. 100° Diffused.

CCT

- 3000K Warm White
- 4000K Cool White
- 5000K Day Light
- RGB (Different wattage applies) RGBW (Different wattage applies)

CRI

CRI >80 (standard)

IP RATING

IP20 (For indoor use only. Should not be used in wet areas)

DIMMING

- Phase Cut (Included)
- SwitchDIM
- DALI

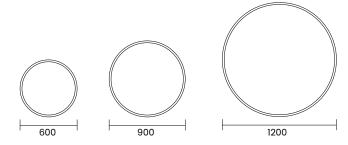
CONTROL GEAR

Contessa constant voltage P/C dimmable driver Tridonic One4All DALI constant voltage driver

WARRANTY

- 3 Years (standard)
- 5 Years (optional fees apply)

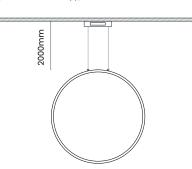
SIZE DIAGRAMS:

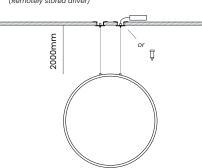


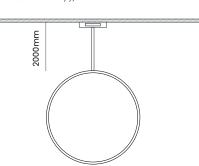
MOUNTING OPTIONS:

- Option 1 Suspended with Centre Canopy

 (Driver built into canopy)
- Option 2 Suspended with Round Canopies
 (Remotely stored driver)
- Option 3 Single Rod Suspension
 (Driver built into Canopy)







CANOPY OPTIONS: (For option 2)

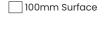
38mm Mini-Mount
Recessed Cut-out 32mm



70mm Recessed

Cut-out 51mm











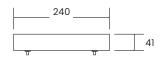




100 -

Centre Mount Canopy Detail (For option 1)





SUSPENSION LENGTH

Suspension lengths can be specified longer however the standard is;

Wires = 2000mm long (adjustable)

Custom length	Please specify,

FIXTURE WEIGHTS:

600mm = 2 Kg900mm = 3 Kg

1200mm = 5 Kg



Code Generator:

Product	Diameter	Finish	ССТ	Mounting	Canopy Applicable if mount option 2 is selected	Driver
VERTII	600MM - 60	Texture Black - BL	3000к - 3к	Option 1 - M1	Recess 38mm - R38	Phase Cut- PC
	900MM - 90	Texture - WH	4000к - 4к	Option 2 - M2	Recess 70mm - R70	DALI - DA
	1200MM - 120	Gold Pearl - GP	6500K - 5K	Option 3 - M3	Surface 70mm - s70	SwitchDIM- SwD
		Copper - CB	RGB - RGB		Surface 100mm - s100	
		Dark Bronze - DB	RGBW -RGBW			
		Texture - TS				
		CUSTOM - C/F				
VT -	—	- [_ [- [-	—	

When specifying custom details e.g. finish, please include the details in the comments section of the online project quote request function on our website or include in the lighting schedule.